

ITALGROUP SRL IAM SERIES - IAM H6 GENERAL CATALOGUE

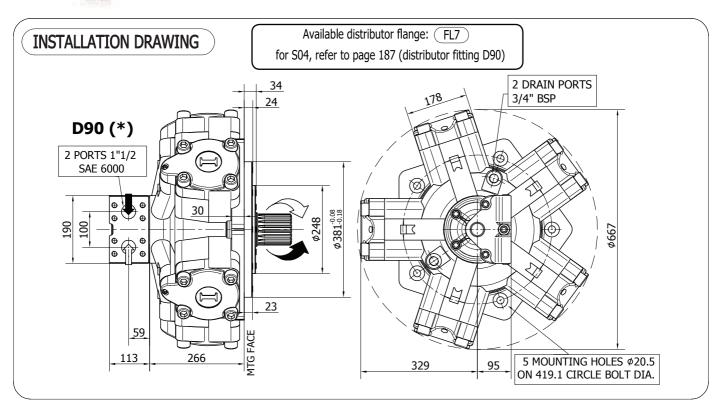
INDEX - IAM H6

IAM H6 - INSTALLATION DRAWING	Pag	150 - 151
IAM H6/C - INSTALLATION DRAWING	**	152 - 153
IAM 2200/B125 - 2500/B150 - 3000/B200 H6 - IN- STALLATION DRAWING	w	154 - 155
IAM H6 - PERFORMANCE DRAWINGS	**	156 - 159
IAM H6 - INSTALLATION DRAWING	**	160

The data specified into the catalogue are for product description purpose only and must not be interpreted as warranted characteristics in legal sense. Italgroup S.r.l. reserves the right to implement modifications without notice. All partial or total reproduction and copy without written authorization of Italgroup S.r.l. is strictly forbidden.



IAM H6



TECHNICAL DATA

		2200	2500	2800	3000	3200	3500
DISPLACEMENT	[cc]	2206	2525	2807	2983	3289	3479
SPECIFIC TORQUE	[Nm/bar]	35.1	40.2	44.7	47.5	52.3	55.4
MAX. CONT. PRESSURE	[bar]	250	250	250	250	250	250
HYDROSTATIC TEST PRES- SURE	[bar]	420	420	420	420	420	420
MAX. CONT. SPEED	[rpm]	220	220	220	210	200	200
PEAK SPEED (***)	[rpm]	260	260	260	250	240	240
MAX. CONT. POWER (****)	[kW]	120	120	120	120	120	120
MAX. POWER	[kW]	170	170	170	170	170	170
MAX. CASE PRESSURE	[bar]	6	6	6	6	6	6
DRY WEIGHT	[kg]	308	308	308	308	308	308
TEMPERATURE RANGE (**)	[°C]	-30÷70	-30÷70	-30÷70	-30÷70	-30÷70	-30÷70

^{- (*)} The standard distributor (D90) is shown. Please refer to distributors section (pag. 176-177) for differents distributor interfaces.

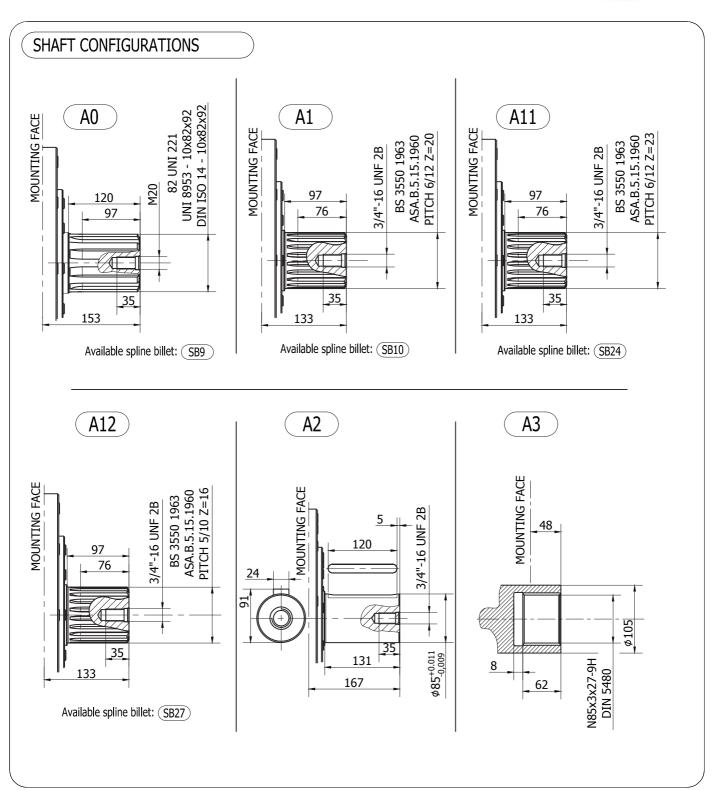
^{- (**)} Please refer to the hydraulic fluid recommendations (pag. 10-11).

^{- (***)} Do not exceed maximum power (see pag. 13).

^{- (*****)} For motor operation with a continuous duty cycle at maximum continuous power the flushing is usually required. For more information please contact our technical department.

SHAFTS - IAM H6

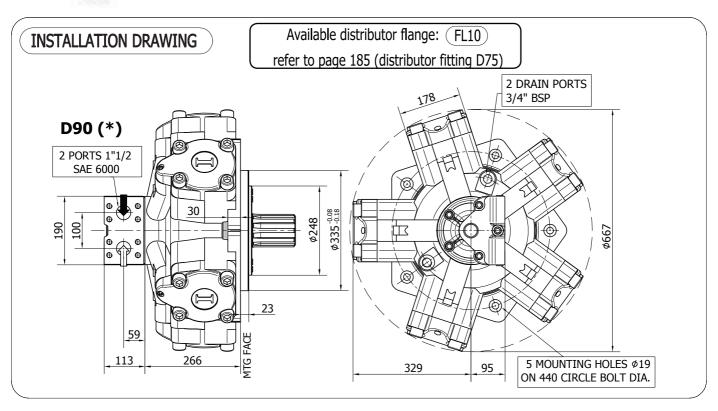




The data specified into the catalogue are for product description purpose only and must not be interpreted as warranted characteristics in legal sense. Italgroup S.r.l. reserves the right to implement modifications without notice. All partial or total reproduction and copy without written authorization of Italgroup S.r.l. is strictly forbidden.



IAM H6/C



TECHNICAL DATA

		2200	2500	2800	3000	3200	3500
DISPLACEMENT	[cc]	2206	2525	2807	2983	3289	3479
SPECIFIC TORQUE	[Nm/bar]	35.1	40.2	44.7	47.5	52.3	55.4
MAX. CONT. PRESSURE	[bar]	250	250	250	250	250	250
HYDROSTATIC TEST PRES- SURE	[bar]	420	420	420	420	420	420
MAX. CONT. SPEED	[rpm]	220	220	220	210	200	200
PEAK SPEED (***)	[rpm]	260	260	260	250	240	240
MAX. CONT. POWER (****)	[kW]	120	120	120	120	120	120
MAX. POWER	[kW]	170	170	170	170	170	170
MAX. CASE PRESSURE	[bar]	6	6	6	6	6	6
DRY WEIGHT	[kg]	308	308	308	308	308	308
TEMPERATURE RANGE (**)	[°C]	-30÷70	-30÷70	-30÷70	-30÷70	-30÷70	-30÷70

^{- (*)} The standard distributor (D90) is shown. Please refer to distributors section (pag. 176-177) for differents distributor interfaces.

^{- (**)} Please refer to the hydraulic fluid recommendations (pag. 10-11).

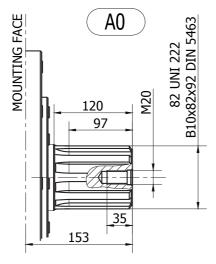
^{- (***)} Do not exceed maximum power (see pag. 13).

^{- (****)} For motor operation with a continuous duty cycle at maximum continuous power the flushing is usually required. For more information please contact our technical department.

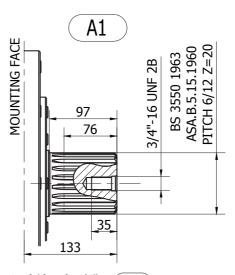
SHAFTS - IAM H6/C

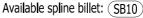


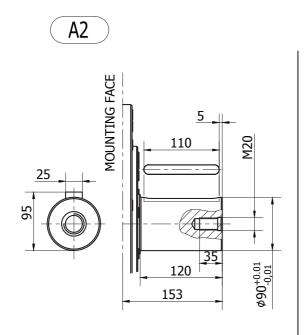


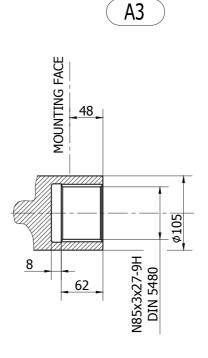


Available spline billet: SB9





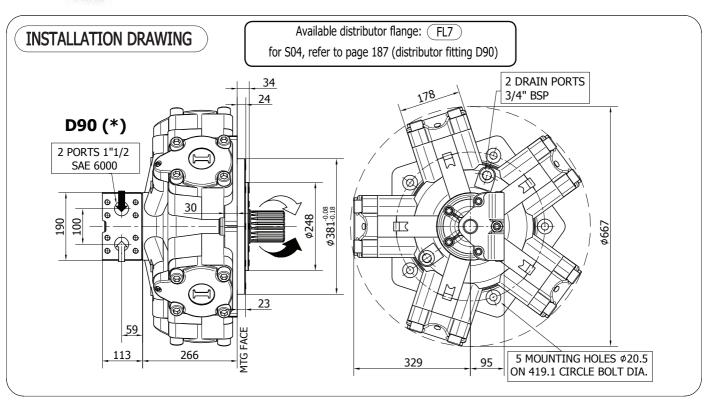




The data specified into the catalogue are for product description purpose only and must not be interpreted as warranted characteristics in legal sense. Italgroup S.r.l. reserves the right to implement modifications without notice. All partial or total reproduction and copy without written authorization of Italgroup S.r.l. is strictly forbidden.



IAM 2200/B125-2500/B150-3000/B200 H6



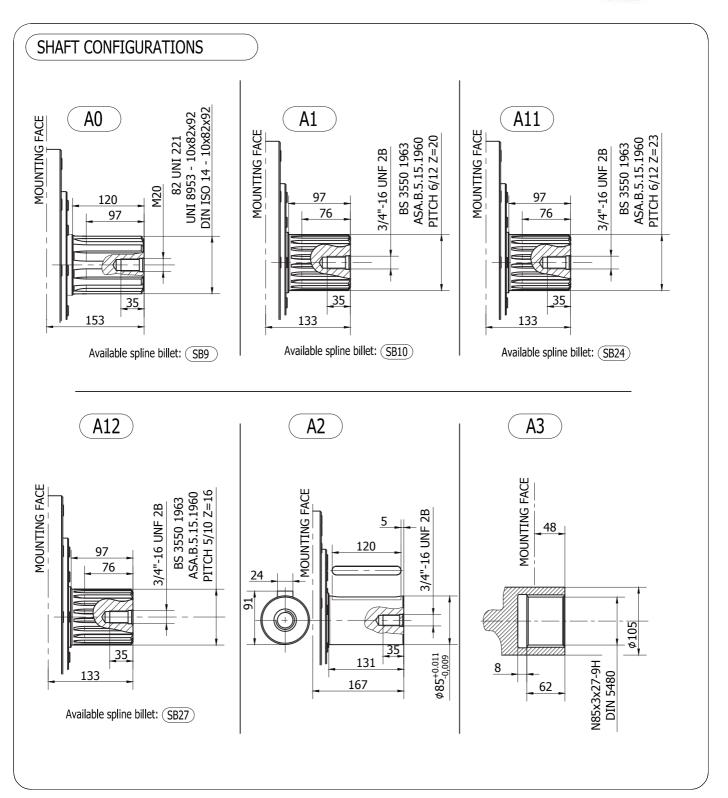
TECHNICAL DATA

		2200	2500	3000
DISPLACEMENT	[cc]	2206	2525	2983
SPECIFIC TORQUE	[Nm/bar]	35.1	40.2	47.5
MAX. CONT. PRESSURE	[bar]	250	250	250
HYDROSTATIC TEST PRES- SURE	[bar]	420	420	420
MAX. CONT. SPEED	[rpm]	220	220	210
PEAK SPEED (***)	[rpm]	260	260	250
MAX. CONT. POWER (****)	[kW]	120	120	120
MAX. POWER	[kW]	170	170	170
MAX. CASE PRESSURE	[bar]	6	6	6
DRY WEIGHT	[kg]	308	308	308
TEMPERATURE RANGE (**)	[°C]	-30÷70	-30÷70	-30÷70

- (*) The standard distributor (D90) is shown. Please refer to distributors section (pag. 176-177) for differents distributor interfaces.
- (**) Please refer to the hydraulic fluid recommendations (pag. 10-11).
- (***) Do not exceed maximum power (see pag. 13).
- (****) For motor operation with a continuous duty cycle at maximum continuous power the flushing is usually required. For more information please contact our technical department.

SHAFTS - IAM 2200/B125-2500/B150-3000/B200 H6

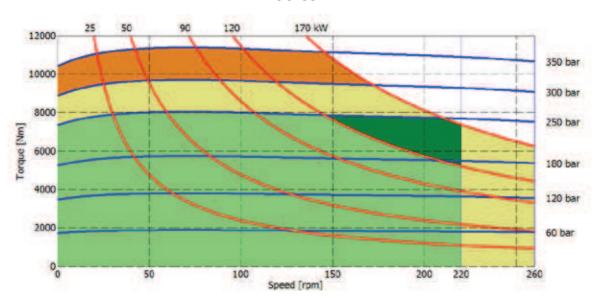




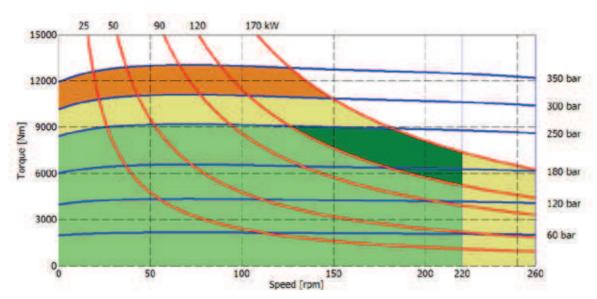
The data specified into the catalogue are for product description purpose only and must not be interpreted as warranted characteristics in legal sense. Italgroup S.r.l. reserves the right to implement modifications without notice. All partial or total reproduction and copy without written authorization of Italgroup S.r.l. is strictly forbidden.



2200 cc



2500 cc



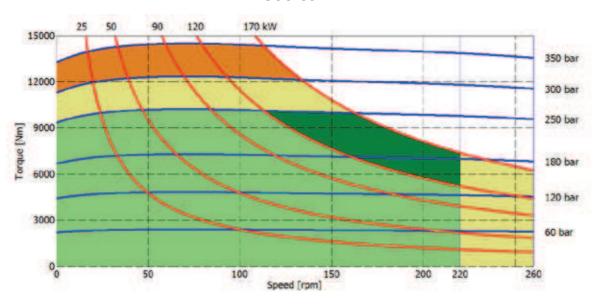
Continuous operation

Continuous operation with flushing or intermittent operation (see below for intermittent operation)
Intermittent operation: permitted for a 15% of duty cycle, for 3 minutes maximum period
Peak operation: permitted for very short periods (3-5 seconds every 10-15 minutes)

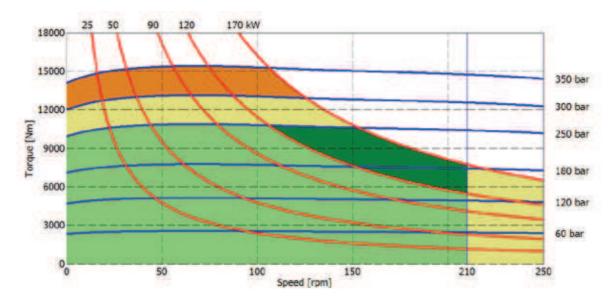
The above diagrams are referring to the hydraulic motor working with a fluid in ideal conditions (viscosity at 40 cSt). In case the working temperature increases and viscosity reach values under the recommended values (see hydraulic fluid recommendations) flushing must be performed or ISO oil grade must be changed. The working temperature must not overcome 70 °C.







3000 cc



Continuous operation

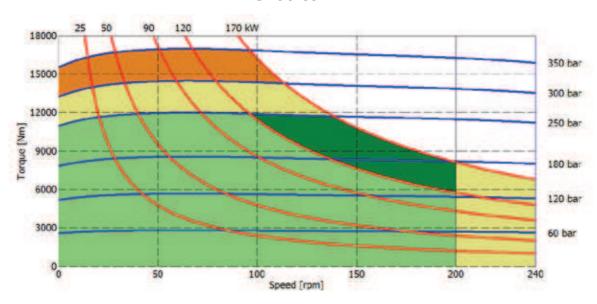
Continuous operation with flushing or intermittent operation (see below for intermittent operation)
Intermittent operation: permitted for a 15% of duty cycle, for 3 minutes maximum period
Peak operation: permitted for very short periods (3-5 seconds every 10-15 minutes)

The above diagrams are referring to the hydraulic motor working with a fluid in ideal conditions (viscosity at 40 cSt). In case the working temperature increases and viscosity reach values under the recommended values (see hydraulic fluid recommendations) flushing must be performed or ISO oil grade must be changed. The working temperature must not overcome 70 °C.

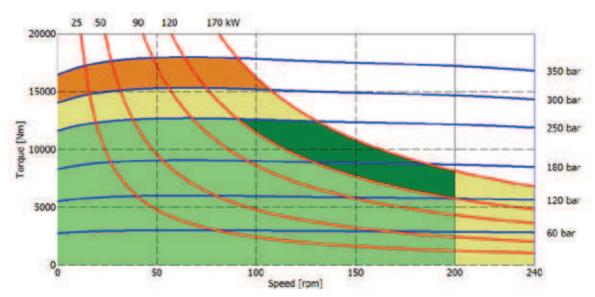
The data specified into the catalogue are for product description purpose only and must not be interpreted as warranted characteristics in legal sense. Italgroup S.r.l. reserves the right to implement modifications without notice. All partial or total reproduction and copy without written authorization of Italgroup S.r.l. is strictly forbidden.



3200 cc



3500 cc



Continuous operation

Continuous operation with flushing or intermittent operation (see below for intermittent operation)

Intermittent operation: permitted for a 15% of duty cycle, for 3 minutes maximum period

Peak operation: permitted for very short

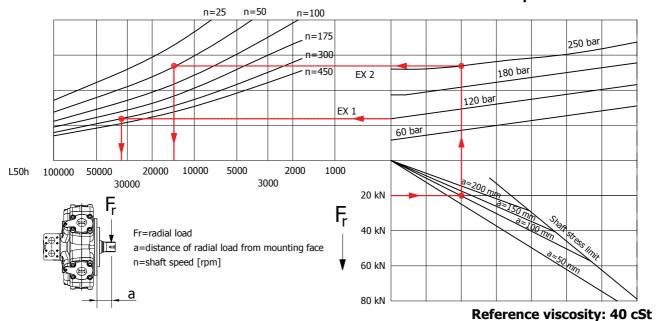
periods (3-5 seconds every 10-15 minutes)

The above diagrams are referring to the hydraulic motor working with a fluid in ideal conditions (viscosity at 40 cSt). In case the working temperature increases and viscosity reach values under the recommended values (see hydraulic fluid recommendations) flushing must be performed or ISO oil grade must be changed. The working temperature must not overcome 70 °C.





Reference displacement 3000 cc



Example:

We suppose (EX1): p=120 [bar], n=300 [rpm]; we obtain an average lifetime of 34000 [h]. If we suppose (EX2): $F_r=20$ [kN], a=100 [mm], n=50 [rpm] and p=250 [bar] we obtain an average lifetime of 13000 [h].

The above data are referring to the IAM H6 series motors, displacement 3000 cc.

The data specified into the catalogue are for product description purpose only and must not be interpreted as warranted characteristics in legal sense. Italgroup S.r.l. reserves the right to implement modifications without notice. All partial or total reproduction and copy without written authorization of Italgroup S.r.l. is strictly forbidden.



IAM H6 - ORDERING CODE

